
# **WEATHER SHIELD.**

**WINDOWS & DOORS** THE CONTEMPORARY COLLECTION



# Here creativity finds an intelligent voice.



Welcome to our Contemporary Collection. Windows and doors with a seamless, modern aesthetic have been flawlessly engineered and painstakingly crafted for those who reject compromise. This innovative and exceptional collection is intended specifically to enhance the expansive views of custom, high-end homes.

When your goal is to explore the boundaries of design, these windows and doors are up to the challenge.

Sophisticated styling. Sleek lines. Stunning simplicity. From the sightlines to the finishes and hardware, we've considered every element of design to achieve a true contemporary, minimalistic appearance.

Developed in collaboration with architects and interior designers, this collection brings a bold and modern aesthetic to the residential market. It's apparent throughout our extensive offerings that great care has been taken to remain true to architecturally correct contemporary design.

Two distinct frame styles Shadow line frames feature a recessed sash to create depth and dimension. Flush frames include the sash and frame on the same plane for a clean, streamlined look.

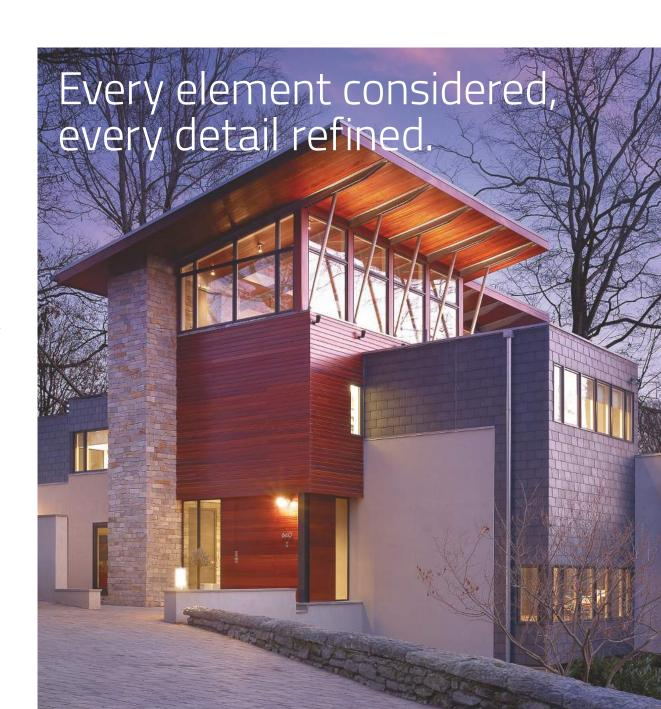





Narrow profiles now extend to our elegant doors with a slimmed-down 31/4" stile and rail.

**Custom hardware** with modern squared-off styling, now available in a wider range of finishes.









# CASEMENT WINDOWS

The views are more expansive. The hardware is more elegant. Your options are seemingly never-ending. Explore the boundaries of modern design with the next generation of casement windows.



**Sizes up to 42" x 96"** offer unrestricted views that open to the outdoors.

**Handle sets and lock levers** have clean, right-angle lines for a smart, precise feel.

**Polyurethane enamel interior paint** is an option for a sleek architectural finish in an array of color choices.

**Energy efficient glass** options let you optimize performance in any climate.









# **AWNING WINDOWS**

Minimal lines welcome daylight into the room. The hinged sash opens outward to beckon the breeze. Alone or combined into a flowing ribbon of glass, awning windows can be the functional building blocks of dramatic effect.



**Window frames** can have a flush sash for a streamlined look, or a recessed sash to add dimension. | **Low-profile cranks** have a smaller footprint and fold neatly out of the way. | **Square glazing beads** provide a visual detail that satisfies a high-end aesthetic. Sizes up to 60" x 60" for more design options.



# opening them up to more glass. Our 90° corner windows have a narrow 115/16" mullion designed to give you more view and less distraction.

Add drama to the corners of your home design by

# 90° CORNER M





**144 standard sizes** plus custom capabilities.

Factory glazed and ready to install.

Units can be stacked for stunning design.

Polyurethane enamel interior paint is a great finish option for dramatic interior aesthetics.

# SPECIAL SHAPE MINDOWS

It can be a delicate and graceful curve. Or a sharp and compelling angle. If you can imagine the geometry, chances are we can configure a special shape window to add resounding punctuation to your design.

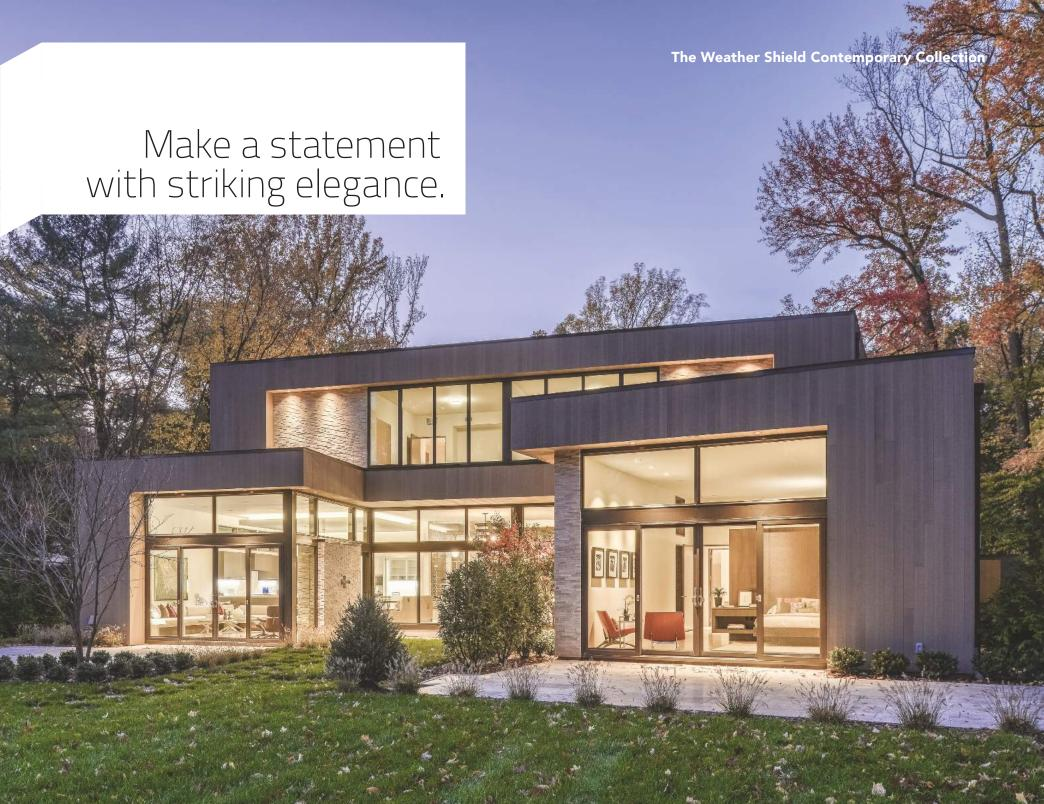


**Slim-line appearance** maximizes exposed glass and the admission of natural light.

**Direct set design** adds greater structural integrity.

**Flawless craftsmanship** ensures that all special shape windows are built to the highest standards.











# BI-FOLD DOORS

There's not a more stylish way to connect interior and outdoor spaces. With our beautifully slender bi-fold doors, you have flexible options to conceive and create expanded living areas with inspired flair.



**Dramatic folding glass walls** with up to 8 panels can accommodate openings over 24' x 10'. | **Narrow 31/4" stiles** enhance and maximize the view. | **Hinged panels** fold accordion-style to the outside along a fixed track.



# HINGED PATIO DOORS

Minimalist design meets exceptional engineering. Precise, contemporary handles complement the clean lines of the panels. Square interior profiles extend the modern aesthetic, allowing a seamless marriage of doors and windows.



**Thick 2 ¼" core panels** strengthen door to allow narrower rails and stiles.

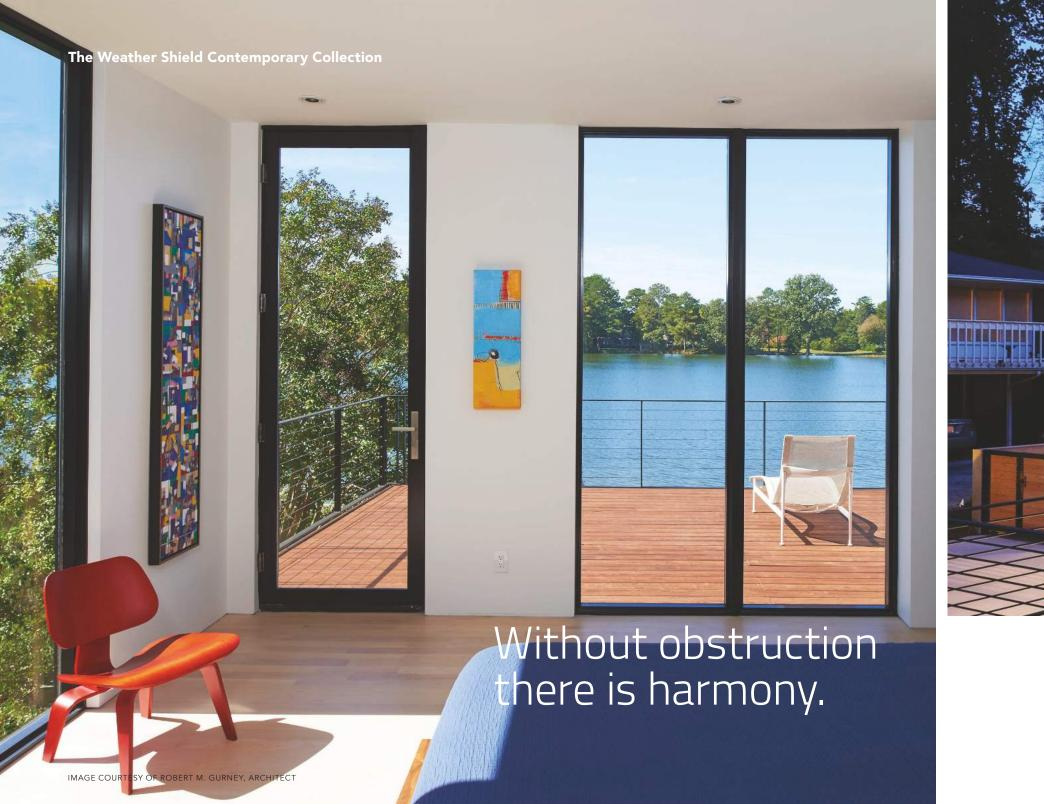
**Single or double doors** available up to 10' tall.

**Secure locking system** engages on 5 points of contact for a tight seal.

Narrow 3 1/4" stile and rail maximizes the view.









# SLIDING AND MULTI-SLIDE DOORS

Accent the connection between a home and its surroundings. Design light-drenched living spaces that flow effortlessly onto outdoor lounging areas. With massive spans up to 50' wide and 10' high, our sliding and multi-slide doors let imaginations soar.



**Slim-line appearance** maximizes light for a natural ambiance that's warm and welcoming. | **Contemporary hardware** offers a clean, sophisticated look. | **Multiple configurations** from 2-panel slider to 10-panel pocket. | **Precision bearing rollers** are engineered with exacting hardware for effortless motion.



With hundreds of window and door manufacturers to choose from, it can be difficult to distinguish one company from another. We thought it might be helpful to share a few of the things that set Weather Shield apart from the rest.

Continuous innovation At Weather Shield, we never stop searching for ways to improve both our products and our processes. The goal of discovering new and innovative solutions has always been part of our DNA. That's why we have our own dedicated Research & Development Center and the largest onsite test lab in the industry. Not a day goes by when we aren't working on building a better product.

Best-in-class warranty At Weather Shield, we do more than talk about our dedication to craftsmanship and quality materials. We back our products with a warranty against defects in material or workmanship for a period of 20 years, and against wood rot on all clad products for 30 years.\* So you can be confident you're getting an outstanding product from a trustworthy company.

**Design flexibility** When you design with Weather Shield, you have options. Our casements alone allow you to create more than 6,000,000 different configurations.

Choose from an impressive array of wood interiors and finishes, along with a myriad of exterior colors. We also offer some of the industry's largest expanses of glass for framing spectacular views. Whatever the style, whatever the size, nobody gives you more choices than Weather Shield.

Energy efficiency without sacrifice Through our innovative use of materials and design, we're able to offer industrial strength efficiency with refined appearance. We're very deliberate in our use of energy efficient materials to drive performance where it matters most. We're proud to offer an extensive number of beautifully designed ENERGY STAR® rated products.

Family owned & operated For more than 60 years, Weather Shield has remained a family-owned and operated company. That allows us the freedom to take a long-term perspective and keep our focus on serving customer needs rather than a singular focus of achieving quarterly financial targets.

As we've grown to become a respected national brand, we've seen technology and materials evolve. But our core values have never changed. Today, we remain dedicated to building long-term relationships and crafting innovative products that meet the needs of our customers.

WEATHER SHIELD.
WINDOWS & DOORS

# EXTERIOR COLOR OPTIONS

To help you get the exact look you desire, we offer an ever-expanding palette of durable and distinct exterior color options rated to the highest industry standards (AAMA 2605) for color retention.

Standard exterior colors For most homes, finding the right exterior look is as easy as choosing from among our 12 popular standard colors.









Special exterior colors & finishes With 45 designer colors and a range of anodized aluminum and radiant metallic finishes, we can help you find the perfect match for whatever you have in mind.

#### **Radiant Metallic Finishes**



#### **Anodized Exterior Aluminum Finishes**



Finishes and colors shown may not be actual representations. Please visit authorized Weather Shield dealer for color samples.

Boysenberry

Royal

Brown

Appalachian

Firebrick

Sundried

Tomato

# INTERIOR WOOD & FINISH OPTIONS

Every home is different. So we give you choices to add your own special touch. Choose the wood species and stain finish that complement your design. Then add warmth and beauty with our factory finishes.

Rich wood interiors With seven wood species to choose from, there's sure to be one perfect for your home. For a truly unique look, other wood species are available upon request. All wood on our windows, inside and out, is protected by a 30-year warranty against rotting.\*





Maple



Douglas Fir

Pine (Standard)

Cherry

Oak

Mahogany

Alder (Character)

Finishes and colors shown may not be actual representations. Please visit authorized Weather Shield dealer for color samples.



<sup>\*</sup>For more specific information regarding our warranty, visit weathershield.com/warranties.



Dial in

IIIIIII IIIIIIII

your design.



Durable factory finishes Save time and money with our factory finishing. The wood is

Customize interior aesthetics Vary the finish from room to room with factory-applied polyurethane enamel paints. Backed by a 10-year warranty\*, our poly paints add a durable, architectural finish in any standard, designer or custom color. Units arrive finished and ready to install.

Poly Paint

Finishes and colors shown may not be actual representations. Please visit authorized Weather Shield dealer for color samples.

Primed

Black Poly Paint

## **GRILLES**

We offer grille options to suit any design: grille between the glass (GBG) and simulated divided lite (SDL).

Grille between the glass GBG consists of aluminum muntin bars between two panes of insulating glass, giving you the look of divided lites while making window cleaning easier.

Simulated divided lite Permanently applied to the glass, SDL consists of exterior and interior grille bars, plus an aluminum spacer bar to achieve clean, three-dimensional sightlines that most owners of fine homes prefer.

#### Square interior bar profile

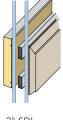


5/8" SDL





11/8" SDL









# GLAZING

For optimal performance in any climate, we offer the most extensive selection of energy efficient glass options available. The exclusive Zo-e-shield® glazing systems feature multiple layers of Low-E coating, optional EasyCare® surface coating, inert gas-filled insulating airspace\*, as well as Real Warm Edge™ spacers. The result is windows and doors that perform as amazing as they look.

#### Glazing options



Insulated Low-E All Climate



Zo-e-shield 5
Ultimate Solar Control



Zo-e-shield 5+ Zo-e-shield 5+ Room-side Low-E



Zo-e-shield 7



SAFEGUARD

Triple Glazed with Zo-e-shield 5 +
Five Coats of Low-E Laminated Interior

<sup>\*</sup>Inert airspace gases not available in all states. Please visit an authorized Weather Shield dealer for availability.



European style handles Our contemporary handles are designed to complement the clean, precise look of our hinged and bi-fold doors. Balanced with our square back plates, this beautiful hardware serves as functional art.

Flush hardware The narrow contemporary back plate on the multi-slide door offers a clean and sophisticated look.

Two- and three-point locking handle sets Available in 3 finishes, these sliding patio door locking handles offer both great looks and superior security.





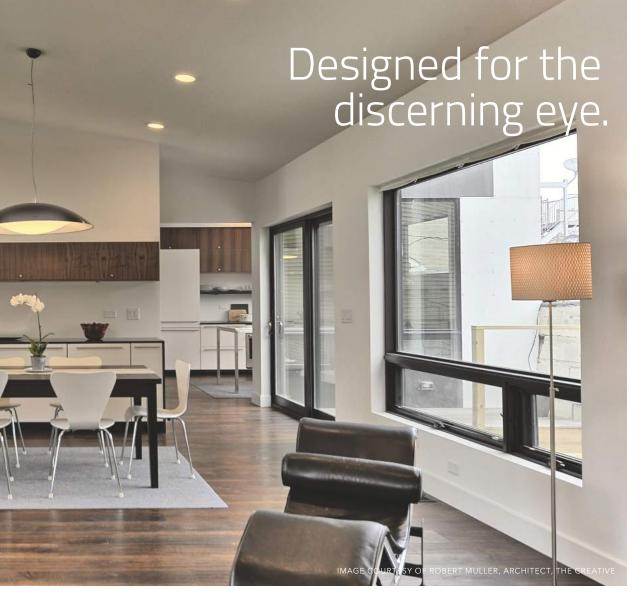


<sup>&</sup>lt;sup>1</sup> Chrome only available on hinged door hardware.

Finishes and colors shown may not be actual representations. Please visit authorized Weather Shield dealer for color samples.

<sup>&</sup>lt;sup>2</sup> Multi-slide hardware available in Oil-Rubbed Bronze, which is comparable to Rustic Bronze.

<sup>&</sup>lt;sup>3</sup> Sliding door hardware is available in Alpine Frost, which is comparable to Satin Nickel. Please visit an authorized Weather Shield dealer to view actual finish swatches prior to ordering.



# WINDOW HARDWARE

Our exclusive contemporary window handle and lock lever helps you create a consistent, seamless look throughout your interior space. The fold-away design produces a sleeker, smaller footprint that won't damage or interfere with window treatments. Choose from 6 stylish finishes.

Corrosion resistant hinges We use heavy gauge, stainless steel for our window hardware because this corrosion resistant material is designed to provide a lifetime of effortless operation.













Rustic

White

Polished Chrome

Matte

Nickel

Brushed

Bronze

Finishes and colors shown may not be actual representations. Please visit authorized Weather Shield dealer for color samples.





## **HISTORY**

When Edward Lee Schield designed his first window in 1955, he set into motion a company built around an inventive spirit. His enthusiasm for innovation defines Weather Shield to this day. After more than 60 years and 33 patents, Weather Shield remains faithfully focused on creating something better and purposeful.

Our quest to bring you the latest and greatest products is firmly grounded in serving the needs of our customers. We're still a family-owned business that believes in listening closely to the people who specify, buy and install our windows and doors. Their input is critical as we strive to improve and perfect every aspect of product design and performance.

Our Contemporary Collection of products embraces our founder's vision of combining old-world craftsmanship with innovative designs and materials. This comprehensive collection features modern aesthetics with the latest advancements in energy efficiency. The end result is a broad, bold and beautiful palette to help bring your dream design to life.

## ARCHITECTURAL SERVICES

Weather Shield's architectural team is here to help you solve your design challenges. Whether you're dealing with the requirements of an historic renovation, designing a one-of-a-kind configuration, or facing stringent structural or thermal demands, we're ready, willing and able to help you get it right.

To contact a specialist in our architectural consultation group, call 800.538.8836.

Business hours are 8am – 5pm CST, Monday – Friday.

Or email archservices@weathershield.com.

**WEATHER SHIELD.** WINDOWS & DOORS

